



## Oil Content Analyzer


# OCMA-500/550







OCMA-500 to measure concentration of oil contained in drainage and environmental water. After injecting the water sample and solvent, all you have to do is press the start button, and the system will automatically conduct the monitoring operation from oil extraction to sample measurement and draining. With no more troublesome operations like opening/closing the drainage valve, monitoring is speeded up. In addition, the color graphic LCD and the backlit extraction tank have improved operability.

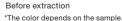


### Feature

#### ■Backlit extraction tank

The extraction tank is equipped with LEDs. Illuminating the tank makes it easy to check the phase separation between sample and solvent and set the extraction time.







After extraction

### ■ Reduction of environmental impact and running cost

The OCMA-500 cuts solvent consumption by 20% compared with our previous products, reducing environmental impact. It also reduces the running



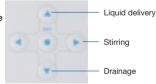
#### ■Measurement mode

Measurement can be switched automatically or manually.

Stirring, measurement and draining are automatically conducted after injection of the sample.

Manual You can conduct measurement operation at any timing while checking the extraction state.

Example of manual mode



## Fully used in various applications



For monitoring final discharge water



For monitoring discharge from ships



For monitoring water quality in surrounding areas




Water quality survey based on environmental standard. For monitoring final discharge from petroleum refinery plant. For oil dispersion research at time of an accident.



OCMA-550 to measure residual oil on components and concentrations of oil adhered on solids such as soil. Measurement can be easily made only by injecting the extracted water sample into the attached cell and setting it to the equipment. This model features a simple design which allows opening/closing of the door to setting of cell with just one hand. This is best for measurement of extracted samples such as evaluation of residual oil on components and

measurement of oil contained in food.




## Feature

## ■Cell is easily detachable with just one hand

Simple design which allows opening/closing of door and detachment of cell with just one hand. Measurement operation becomes smoother.











### ■Timer function


A timer function to display a measurement value in a certain amount of time is equipped. This saves work and time required for measurement.



For quality control of components



To prevent reduction of cooling function



For evaluation of degreasing capacity



Useful for soil (environmental pollution), food (health hazard) and gas (quality deterioration)

## Automatic operation with one switch

Compact oil content analyzer OCMA-500 series.

Operability is significantly improved while user-friendly features of the conventional products are maintained as they are.

This machine is easy for anyone to use because all you have to do is press a button.

This can be utilized across wide variety of applications such as drain monitoring and quality control for components.

## Easy and speedy measurement for approx. 3 minutes\*1

Measurement can be easily made in a short time only by pressing the start button. Measurement time can be significantly reduced in comparison with the n-hexane extraction method.

\*Excluding time for warming and calibration.



- \*1 Shortest time. Measurement time depends on quality of sample.
- \*2 In case of OCMA-500. Put extracted sample into the cell to set in case of OCMA-550.

## Any oil with low boiling point can be measured

The n-hexane extraction method needs to evaporate solvent and any oil with a low boiling point (toluene, gasoline, etc.) is evaporated along with solvent. The OCMA-500 series does not need to evaporate solvent, preventing evaporation of these kinds of oil.



#### ■What is the n-hexane extraction method?

Testing method used to measure oil components. Because oil of a low-boiling component such as gasoline or toluene is volatilized, an error may occur if they are included. It is necessary to take note of them when making evaluations.

## Improvement of operability

### ■Color graphic liquid crystal

It is easier to see menu and measurement results because a 3.5 inch color graphic (LCD) is employed.



### **■USB** data output port

It is easy to control data in a personal computer by saving data in a USB memory.

\*A format supports USB of FAT/FAT32. HORIBA recommended USB is available.



Date	Value	Unit	Value(Raw)	Unit(Raw)	Status	Memo
2018/02/23 11:17	79.6	mg/L	79.6	mg/L	2	sample01
2018/02/23 11:22	100	mg/L	100	mg/L	0	sample02
2018/02/23 14:05	181	mg/L	181	mg/L	0	sample03
2018/02/23 15:58	98.6	mg/L	98.6	mg/L	0	sample04
2018/02/26 10:19	2	mg/L	2	mg/L	0	sample05
2018/02/26 16:39	6.8	mg/L	6.8	mg/L	0	sample06
2018/03/24 14:41	1.9	mg/L	1.9	mg/L	0	sample07
2018/03/24 17:57	125	mg/L	125	mg/L	0	sample08
2018/03/24 18:17	3.8	mg/L	3.8	mg/L	0	sample09
2018/03/25 15:58	110	mg/L	110	mg/L	0	sample10
2018/03/25 16:17	199	mg/L	199	mg/L	0	sample11
2018/03/26 10:07	0.7	mg/L	0.7	mg/L	0	sample12
2018/03/26 11:40	169	mg/L	169	mg/L	0	sample13

Output data (reference)

#### ■Unit conversion function

Indication unit (mg/L, mg/kg, mg/g, mg/PC, Abs (OCMA-550)) can be changed according to the purpose by inputting the measurement conditions.

## ■Multi-language function

Japanese, English, Russian, Chinese, Korean, German and French languages are available. Each language can be selected from the screen menu.















## ■Comply with the ASTM D7066-4

ASTM D7066-4 is a standard method which covers the determination of oil, grease and nonpolar material in the water, defined by ASTM (American Society for Testing Materials).

The OCMA series complies with ASTM D7066-4 by performing 5 point calibration with infrared determination in the measurement.

## How to measure by OCMA

The OCMA-500 series extracts the oil components contained in a measurement sample into solvent (S-316) to measure the oil content with an IR analyzer.

\*Carry out pre-washing for correct measurement.

\*In case of OCMA-500



<sup>※</sup> OCMA-500/550 may not be able to measure some samples containing protein, surfactant, hydrophilic organic solvent and others. Please ask your local dealer before purchasing when considering these kind of samples.



## Oil Content Analyzer OCMA-500

### ■Standard Accessory

Filter element	For water filter, diameter 40 mm, including 5 elements		
Dropper	Made of polyethylene, 2.5 mL		
Code set	Power supply cable (for domestic use)		
B heavy oil	10 mL		
Instruction manual	OCMA-500		
Water absorptive sheet	Liquid tray from extraction tank		

### **■** Option

Oil extracted solvent	S-316		
Measuring Syringe set (Simple type)	Micro Syringe 25 μL Measuring Syringe (For Sample) 20 mL Measuring Syringe (For Solvent) 10 mL		
Measuring Syringe set (Standard type*)	Micro Syringe 25 μL Measuring Syringe (For Sample) 20 mL Measuring Syringe (For Solvent) 20 mL		
Packing	For water filter For extraction tank		
Solvent Reclaimer	SR-305		

<sup>\*</sup>Measuring is easy because with stopper.

## Oil Content Analyzer OCMA-550

## Standard Accessory

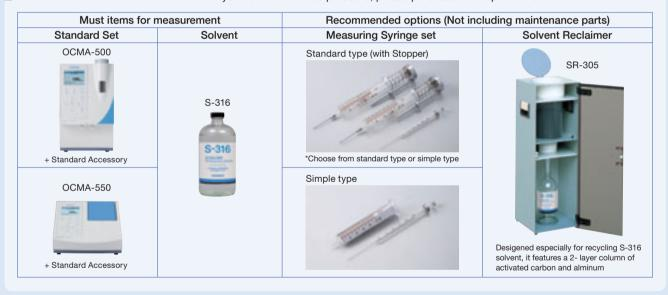
100			
	ľ	ī	

Dropper	Made of polyethylene, 2.5 mL
Code set	Power supply cable (for domestic use)
B heavy oil	10 mL
Instruction manual	OCMA-550
Cell	Quartz (20 mm): 1 piece
Cell cap	Cap for cell: 1 cap

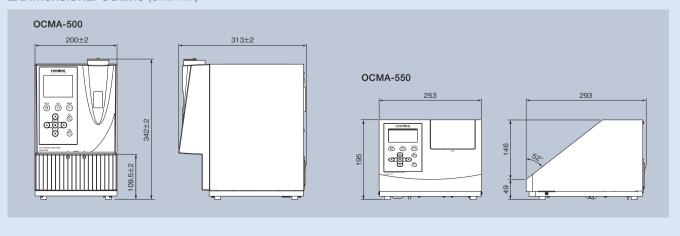
### **■** Option

Oil extracted solvent	S-316
Measuring Syringe set (Simple type)	Micro Syringe 25 μL Measuring Syringe (For cell injection) 10 mL
Solvent Reclaimer	SR-305

## For the first purchase customer In order to measure oil content with OCMA-500 series, you need the following products. If you don't have these products, please purchase from optional list.



### ■ Dimensional Outline (Unit: mm)



-Considerations

	OCMA-500	OCMA-550	
Measurement method	Solvent extraction – non-dispersive infrared absorption analysis method		
Measured objects	Substances extracted from sample water into solvent and having infrared absorption near a wavelength from 3.4 µm to 3.5 µm		
Measurement range	0 mg/L to	200 mg/L	
Resolution	For mg/L 0 to 99.9	9: 0.1, 100 to 200: 1	
Repeatability	0 mg/L to 9.9 mg/L: ±0.3 mg/L 10.0 mg/L to 99.9 mg/L: ±2.1 mg/L 100 mg/L to 200 mg/L: ±5 mg/L *For standard liquids at constant temperature	0 mg/L to 9.9 mg/L: ±0.5 mg/L 10.0 mg/L to 99.9 mg/L: ±2.1 mg/L 100 mg/L to 200 mg/L: ±5 mg/L *For standard liquids at constant temperature	
Display method	3.5 inches 320×240 dots	Backlight color graphic LCD	
Calibration method	Select each optionally zero can	alibration and span calibration.	
Amount of test sample required	2:1 (Sample water : Solvent)	_	
Extraction solvent	S-316 *Do not use any other solvent than S-316.		
Amount of extraction solvent required	8 mL (possible to measure even at 10mL)	Approx. 6.5 mL (Amount of extraction solvent required )	
Extraction method	Built-in extractor	Using the extraction solvent, and extracted manually outside the product	
Ambient operating temperature	0°C to 40°C (n	o condensation)	
Power supply	AC 100 V to 240	V ±10%, 50/60 Hz	
Power consumption	AC 100 V: Approx. 60 VA, AC 240 V: Approx. 90 VA	AC 100 V - 240 V: Approx. 60 VA	
External dimensions	342 (H) X 200 (W) X 313 (D) mm	195 (H) X 253 (W) X 293 (D) mm	
Mass	Approx. 7 kg	Approx. 5 kg	
External output	Output to a US	B memory stick	
Measurement flow	Automatic measurement (automatic switching sequence) and manual measurement after injection of liquid	_	
Cell length	_	20 mm	
Cell material	_	Quartz	
Functions	300-item data memory (measurement history) Self-error determination Stabilized measurement value display Clock function With backlight for stirred batch tank Unit conversion function Compliant with ASTM D7066-4	300-item data memory (measurement history) Self-error determination Stabilized measurement value display Clock function Unit conversion function Compliant with ASTM D7066-4	



The HORIBA Group adopts IMS (Integrated Management System) which integrates Quality Management System IS09001, Environmental Management System IS014001, and Occupational Health and Safety Management System OHSAS18001

We have now integrated Business Continuity Management System ISO22301 in order to provide our products and services in a stable manner, even in emergencies



Please read the operation manual before using this product to assure safe and proper handling of the product.







- ●The specifications, appearance or other aspects of products in this catalog are subject to change without notice.
  ●Please contact us with enquiries concerning further details on the products in this catalog.
  ●The color of the actual products may differ from the color pictured in this catalog due to printing limitations.
- It is strictly forbidden to copy the content of this catalog in part or in full.
- The screen displays shown on products in this catalog have been inserted into the photographs through compositing.
   All brand names, product names and service names in this catalog are trademarks or registered trademarks of their respective companies.

### **HORIBA**

## Manufactured by

#### **HORIBA** Advanced Techno

#### Head Office

Plead Office 2 Miyanohigashi-cho, Kisshoin Minami-ku, Kyoto, Japan Phone: 81 (75) 313-8123 Fax: 81 (75) 321-5725 http://www.horiba.com

HORIBA (China) Trading Co., Ltd.

China

Unit D, 1F, Building A, Synnex International Park, 1068 West Tianshan Road, Shanghai, 200335, China Phone: 86 (21) 6289-6060 Fax: 86 (21) 6289-5553 **Beijing Office** 

12F, Metropolis Tower, No.2, Haidian Dong 3 Street, Beijing, 100080, China

Phone: 86 (10) 8567-9966 Fax: 86 (10) 8567-9066

HORIBA (Thailand) Limited Thailand **East Office** 

850 / 7 Soi Lat Krabang 30 / 5, Lat Krabang Road, Lat Krabang, Bangkok 10520, Thailand

Phone: 66 (0) 2734 4434 Fax: 66 (0) 2734 4438

HORIBA Instruments (Singapore) Pte Ltd. Singapore

3 Changi Business Park Vista #01-01 Akzonobel House, Singapore 486051 Phone: 65 (6) 745-8300 Fax: 65 (6) 745-8155

HORIBA Vietnam Co., Ltd.

Unit 6, 10 Floor, CMC Tower, Duy Tan Street, Dich Vong Hau Ward, Cau Giay District, Hanoi, Vietnam Phone: 84 (24) 3795-8552 Fax: 84 (24) 3795-8553

PT HORIBA Indonesia Indonesia Jl. Jalur Sutera Blok 20A, No.16-17, Kel. Kunciran, Kec. Pinang

Tangerang-15144, Indonesia Phone: 62 (21) 3044-8525 Fax: 62 (21) 3044-8521

HORIBA KOREA Ltd.

25, 94-Gil, Iljik-Ro, Manan-Gu, Anyang-Si, Gyeonggi-Do, 13901. Korea

Phone: 82 (31) 296-7911 Fax: 82 (31) 296-7913

**HORIBA India Private Limited** 

246, Okhla Industrial Estate, Phase 3 New Delhi-110020, India Phone: 91 (11) 4646-5000 Fax: 91 (11) 4646-5020 **Technical Center** 

D-255, Chakan MIDC Phase-II, Bhamboli Village, Pune-410501, India Phone: 91 (21) 3567-6000

Bangalore Office
No.55, 12th Main, Behind BDA Complex, 6th sector, HSR Layout, Bangalore South, Bangalore-560102, India Phone: 91 (80) 4127-3637

**HORIBA Instruments Incorporated** USA

9755 Research Drive, Irvine, CA 92618, U.S.A. Phone: 1 (949) 250-4811 Fax: 1 (949) 250-0924 **Houston Office** 

5390 Bay Oaks Drive, Pasadena, TX 77505 Phone: 1 (281) 482-4334 Fax: 1 (281) 674-6058

HORIBA Instruments Brasil, Ltda.

Rua Presbitero Plinio Alves de Souza, 645, Parte A, Loteamento Multivias, Jardin Ermida II - Jundiai Sao Paulo - CEP 13.212-181 Brazil

Phone: 55 (11) 2923-5400 Fax: 55 (11) 2923-5490

HORIBA Europe Research Center

Korea

France

UK

Avenue de la Vauve - Passage Jobin Yvon CS 45002 - 91120 Palaiseau - France

Phone: 33 (1) 69-74-72-00 Fax: 33 (1) 69-31-32-20

**HORIBA UK Limited** 

Kyoto Close Moulton Park, Northampton NN3 6FL, UK

Phone: 44 (1604) 542-500 Fax: 44 (1604) 542-699

HORIBA Europe GmbH Germany Hans-Mess-Str.6 D-61440 Oberursel Germany

Phone: 49 (6172) 1396-0 Fax: 49 (6172) 1373-85 Leichlingen Office

Julius-kronenberg Str.9 D-42799 Leichlingen Germany Phone: 49 (2175) 8978-0 Fax: 49 (2175) 8978-50

**HORIBA Czech** Czech Prague Office Prumyslova 1306 / 7, CZ-10200, Praha 10, Czech Republic

Phone: 420 (2) 460-392-65

HORIBA (Austria) GmbH

Austria

Romania

Kaplanstrasse 5 A-3430 Tulln, Austria Phone: 43 (2272) 65225 Fax: 43 (2272) 65230

HORIBA (Austria) GmbH Romania Branch

B-dul.Republicii, nr. 164, Etaj Parter, Birourile nr. 3 si 4 Pitestijudetul Arges110177 Romania Phone: 40 (348) 807117 Fax: 40 (348) 807118

Printed in Japan 1903SK23

Bulletin:HAE-T0254B

