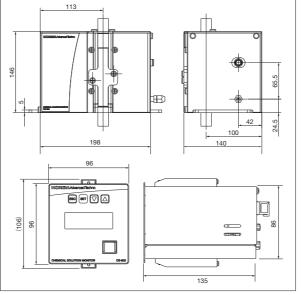
Non-Contact Chemical Concentration Monitor CS-900

■Specification Model name Non-contact type chemical concentration monitor Model CS-900 Measurement method Absorption spectroscopy Concentration calculation Temperature compensated multivariate analysis Model name Component Measurable range Repeatability Analog output range 0.00%-1.20% ±0.05% 0.00 - 10.00Measurement CS-900-1P-1P25P5 H₂O₂ 0.00%-5.50% +0.10% 0.00 - 10.00range/ 93.3%-100.0% H₂O ±1.0% Repeatability ΝНз 0.20%-0.80% ±0.03% 0.00 - 1.00CS-900-1P-P8P8 H₂O₂ 0.20%-0.80% ±0.03% 0.00 - 1.00H₂O 98.4%-99.6% 1) Measurement Frequency: every 3 seconds Conditions of measurement 2) Moving average: 16 times Tube PFA tube 1 inch or 3/4inch (Do NOT use anti-static type PFA tube) Sample condition*1 ±1 degree C (period of time: 1 hour) Sample pressure: Less than 0.2 MPa(G) Sample pressure fluctuation : Within 0.02 MPa Power source DC 24V Apporox. 30W (Transient electric current at the time of start is excluded) Power consumpition Display unit : Apporox. 0.9kg Sensor unit : Apporox. 2.9kg Weight Display unit: 96×135×96mm Dimension (W×D×H) Sensor unit: 238×135×190mm Sensor unit: Vertical direction within ±3 degree Slanting angle Lateral direction 0 to 90 degree

Parallel I/O, RS-232C, Analog output

■External Dimensions (unit: mm)







X1 Air bubble in sample solution effect on measurement so please flow sample to prevent bubble from remaining in the sensor unit.



Light source

communication

The HORIBA Group adopts IMS (Integrated Management System) which integrates Quality Management System IS09001, Environmental Management System IS014001. and Occupational Health and Safety Management System OHSAS18001. We have now integrated Business Continuity Management System ISO22301 in order to provide our products and services in a stable manner, even in emergencies.



Applying to the EU RoHS Directive: This products is compliant with the restriction of the designated 6 hazardous substances(*).

(*) lead, cadmium, mercury, hexavalent chromium, polybrominated biphenyls (PBB) and polybrominated diphenyl ethers (PBDE)

Using lead-free soldering: Lead-free soldering is used for mounting components of printed circuit boards. - Many countries consider the reinforcement of regulations concerning the risk caused by lead to human body and the environment



Please read the operation manual before using this product to assure safe and proper handling of the product.

- ●The specifications, appearance or other aspects of products in this catalog are subject to change without notice. ●Please contact us with enquiries concerning further details on the products in this catalog. ●The color of the actual products may differ from the color pictured in this catalog due to printing limitations. ●It is strictly forbidden to copy the content of this catalog in part or in full. ●The screen displays shown on products in this catalog have been inserted into the photographs through compositing.
- All brand names, product names and service names in this catalog are trademarks or registered trademarks of their respective companies

Manufactured by

HORIBA Advanced Techno

Head Office 31 Miyanonishi-cho, Kisshoin, Minami-ku, Kyoto, 601-8306, Japan Phone: 81 (75) 321-7184 Fax: 81 (75) 321-7291 http://www.horiba-adt.ip

HORIBA (China) Trading Co., Ltd. China

Unit D, 1F, Building A, Synnex International Park, 1068 West Tianshan Road, 200335, Shanghai, China

Phone: 86 (21) 6289-6060 Fax: 86 (21) 6289-5553 **Beijing Branch**

12F, Metropolis Tower, No.2, Haidian Dong 3 Street, Beijing,

Phone: 86 (10) 8567-9966 Fax: 86 (10) 8567-9066

Shenzhen office Room 1001. Building A, Road HePing Shenzhen China

Phone: 86 (1) 39-2227-2957 Xi'an office Room 2306, Building B, Win International, Evoc City Plaza, No 56, 1st Jinye Road, High-tech District, Xian City, China

Phone: 86 (0) 29-8886-8480

HORIBA Instruments (Singapore) Pte Ltd. Singapore 3 Changi Business Park Vista #01-01, Akzonobel House,

Singapore 486051 Phone: 65 (6) 745-8300 Fax: 65 (6) 745-8155

HORIBATECHNO SERVICE

Head Office 2 Miyanohigashi-cho, Kisshoin Minami-ku, Kyoto, 601-8510, Japan Phone: 81 (75) 313-8125 Fax: 81 (75) 321-5647

HORIBA STEC KOREA Ltd.

98, Digital valley-ro Suji-gu, Yongin-si Gyeonggi-do 16878 Korea Phone: 82 (31) 8025-6500 Fax: 82 (31) 8025-6599

HORIBA Taiwan, Inc.

8F.-8, No.38, Taiyuan St. Zhubei City, Hsinchu County 30265, Phone: 886 (3) 560-0606 Fax: 886 (3) 560-0550

HORIBA Instruments Incorporated

Sunnyvale Office 430 Indio Way, Sunnyvale CA94085, U.S.A. Phone: 1 (408) 730-4772 Fax: 1 (408) 730-8975

Austin Office 9701 Dessau Road Suite 605, Austin Texas 78754, U.S.A. Phone: 1 (512) 836-9560 Fax: 1 (512) 836-8054

Portland Office 7007 S.W. Cardinal Lane. Suite 185. Portland. OR 97224 ILS A Phone: 1 (503) 624-9767 Fax: 1 (503) 968-3236 HORIBA Reno Technology Center 3740 Barron way Reno Nevada 89511 Phone: 1 (775) 358-2332 Fax: 1 (775) 358-0434

Albany Field Office Suite104, 58 Clifton Country Rd, Clifton Park New York 12065, U.S.A. Phone: 1 (518) 331-1371

HORIBA UK Ltd. Grenoble office France 2B, avenue de vignate, 38610, Gieres, France

Phone: 33 (4) 76 42 07 58

Kyoto Close Moulton Park Northampton NN3 6FL UK

Phone: 44 (0) 1604 542500 Fax: 44 (0) 1604 542699

HORIBA Europe GmbH Oberursel Office Hans-Mess-Str.6, D-61440 Oberursel, Germany

Phone: 49 (6172) 1396-0 Fax: 49 (6172) 1373-85 Dresden Office Zur Wetterwarte 10, Haus 109 01109 Dresden, Germany Phone: 49 (3518) 896807 Fax: 49 (3518) 896808

Printed in Japan 2006SK00



Non-Contact Chemical Concentration Monitor **CS-900**

NEW



Automotive Test Systems | Process & Environmental | Medical | Semiconductor | Scientific

Explore the future

UK

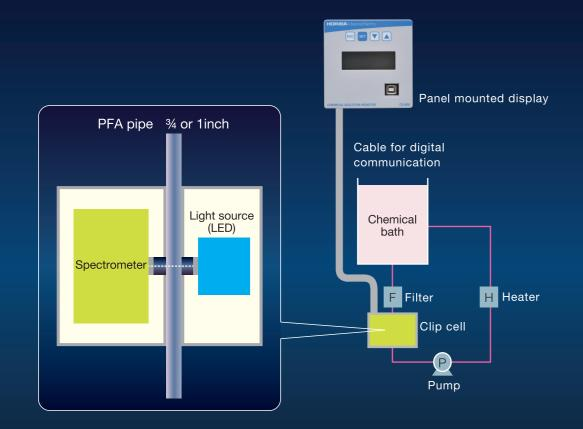
Beyond Water with You

The next generation of Wet Process. HORIBA contributes to the optimization of process by providing chemical concentration management equipment that increase yield rate.

In order to fulfil the tight chemical concentration control required in semiconductor WET process, HORIBA realizes higher functionality to meet the needs by designing compact equipment while maintaining stable measurement and carrying out operator safety through its original sensor design.



Optical design and amplifier without using optical fiber coupled with miniaturization of sensor increase degree of freedom in installation



Completely non-contact and highly stable

Zero contamination is made possible by directly connecting a sensor externally to the PFA piping. This removes the need for plumbing construction when attaching the sensor, which reduces chemical accidents. In addition, by upgrading the optical system, the equipment has been made more compact while retaining the original specifications of CS-600F*1.

High quality and stable measurement

- Zero contamination
- Equipped with temperature compensation to enable stable measurement
- Equipped with HORIBA original algorithm to compensate influence of air bubbles.
- Same repeatability and stability with conventional CS-600*1
- *1 CS-600 is HORIBA's optical fiber type chemical

Suppression of vibration effects

■ HORIBA adopts an optical system structure that is strong against misalignment and synergizes with HORIBA original piping construction.

Space saving

- Light source and light detector have been integrated into cell unit.
- Panel mount display (9.6cm x 9.6cm)

Longer lifespan of light source.

Use of LED lamp Increases lifespan (5 years warranty)

Improves work safety

- Semi-annually BG compensation
- Piping installation is not required when installing the product, which helps to reduce accidents such as chemical leak.

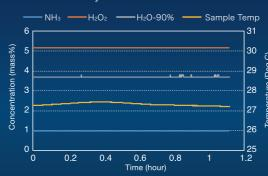
Direct and stable measurement is made possible for chemical with wide temperature range (20°C to 80°C)

Stability

▶ Measurement Condition Measurement Frequency: every 3 seconds Moving Average: 16 times Temperature: room temperature Pipe Diameter: 3/4 inch

Initial Sample Concentration NH₃: 0.95% H₂O₂: 5.15% H₂O: 93.9%

▶ Measurement result Sample (real liquid) measured for 1 hour shows excellent stability.



		NH ₃ (mass%)	H ₂ O ₂ (mass%)	H ₂ O (mass%)	Temp. (Deg.C
	Average	0.974	5.169	93.70	27.32
	Min	0.97	5.15	93.70	27 . 2
	Max	0.98	5.18	93.80	27.4
	Max error from Av	0.006	0.019	0.10	0.12
	SD	0.005	0.006	0.02	0.07

Easy installation and removal made possible

