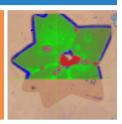




Easylmage™: Makes Raman Imaging Easy

Simplicity taken to the next level





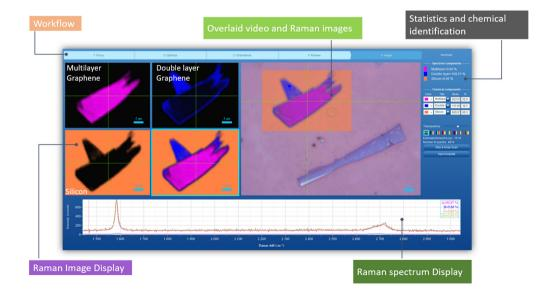
Easylmage is HORIBA's new imaging tool for Raman microscopy. Allowing quick and easy acquisition of meaningful chemical images of your samples without needing a high level of Raman expertise.

Easylmage App simplifies user's tasks. Meaning fewer user interventions and more time for productive work. You can now benefit from all of HORIBA's Raman know-how for your measurements!


Easylmage App offers an optimized analytical workflow for anyone, even busy users!

Optimized Analytical Workflow


User friendly interface using intelligent acquisition and auto-enhancing of Raman images!



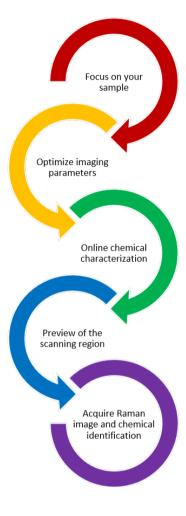
Easy Image Workflow:



Automatic acquisition parameter selection (spectral range, laser intensity, contrast...)

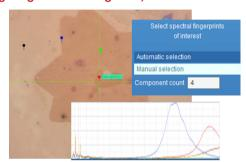


Mapping area selection






Targeting and focusing on X,Y



Chose the fingerprint!



Get your image!

Easy Image main features:

- Automated objective detection for LabRAM Soleil only
- Intelligent spectral range selection
- Automated and manual spectral survey directly on the video image
- On-the-fly customized spatial resolution
- Automated background removal/using FLAT correction
- Automated spectral identification/with integrated KnowltAll® database
- Automated loading generation for chemometrics by MVAPlus
- Customizable templates and complete analysis report



info.sci@horiba.com

USA: +1 732 494 8660 **UK:** +44 (0)1604 542 500 **China:** +86 (0)21 6289 6060 **Taiwan:** +886 3 5600606 France: +33 (0)1 69 74 72 00 Italy: +39 06 51 59 22 1 India: +91 (80) 4127 3637 Brazil: +55 (0)11 2923 5400

www.horiba.com/scientific

Germany: +49 (0) 6251 8475 0 Japan: +81(75)313-8121 Singapore: +65 (6) 745-8300 Other: +33 (0)1 69 74 72 00

