

MOTOR EXHAUST GAS ANALYZER MOTOR EXHAUST GAS ANALYZER







Welcome to MEXA-ONE

With over 8,500 MEXA analytical systems supplied to emission laboratories and test cells around the world, HORIBA is recognized as the global leader in emission measurement technology.

Today, nearly 50 years after launching its first MEXA unit, HORIBA introduces the next standard in analytical systems technology. Decades of expertise, customer input and regulatory experience are now distilled into one highly accurate, reliable emissions measurement solution.

Precision • Performance • Accuracy

These essential qualities allow an analytical system to produce reliable and repeatable test data. By controlling every aspect of the engineering and manufacturing process - from design through material selection, assembly and quality inspection - HORIBA is uniquely positioned to produce exceptional analyzers and systems. Once complete, every MEXA-ONE system undergoes a thorough adjustment process to guarantee detector, analyzer, and system integrity. This is one of many steps taken to ensure reliable analysis and long-term stability.


At One with the Environment

As a recognized leader in environmentally-friendly manufacturing and design, HORIBA uses parts which meet strict ecological standards.

Every effort is made in the manufacturing process to reduce energy consumption and the use of hazardous substances.











and the key to accurate measurement.

Highly skilled engineers have been building analyzers to exact


specifications for decades, and continue to innovate and improve on its designs.

The World Leader in Emission Measurement Systems


Through MEXA technology, HORIBA has attained a reputation for long-term support of its emission measurement systems. A result of continuous development, MEXA-ONE analyzes a wide, dynamic range of exhaust emission concentrations from engines running on a variety of fuel types. The system also supports the full range of sampling requirements for raw exhaust, dilute exhaust, EGR, and trace gas measurements. A variety of MEXA-ONE configurations are available to suit a wide range of applications.

The next generation of technology has been established; MEXA-ONE maintains HORIBA's reputation as the world standard for emission measurement systems.











Non-dispersive Infrared analyzer

The MEXA-ONE Non-dispersive Infrared (NDIR) analyzers measure CO, CO₂ as well as other components. The detector lies at the heart of the NDIR.

A Long History of Proven Results

Introduced in 1964, HORIBA's first MEXA system pioneered automotive emission measurement and established new standards for vehicle emission analysis and a healthier environment. MEXA-ONE is the result of 50 years of experience and partnership with industry, academia and regulatory bodies.

- Fundamental technology for the MEXA Series: Infrared gas analysis
 - ·Medical-use, exhaled-gas analyzer













234_{units}



1964 MEXA-1

· The first motor exhaust gas analyzer in Japan



1966 MEXA-13

·The first mass-produced motor exhaust gas analyzer with 4 NDIR



<u>MEXA-77</u>

· Multiple components gas analyzer with NDIR, FID and CLD

416units



1972 MEXA-2000

Bypass-flow system and electric system

he Herita





2011 MEXA-7000 Ver.4

2006 MEXA-7000 Ver.3

· A series of key enhancements to respond to new requirements including low concentration measurement and regulation requirements.

2001 MEXA-7000 Ver.2

2012 MEXA-ONE

1,294_{units}



1978 MEXA-8000 Attained the position of industry standard

1986 MEXA-9000

· First fully digital analyzer

1,674units

- Centralized control systemDownsized and low flow rate



MOTOR EXHAUST GAS ANALYZER MOTOR EXHAUST GAS ANALYZER

TEST SYSTEM CONCEPT

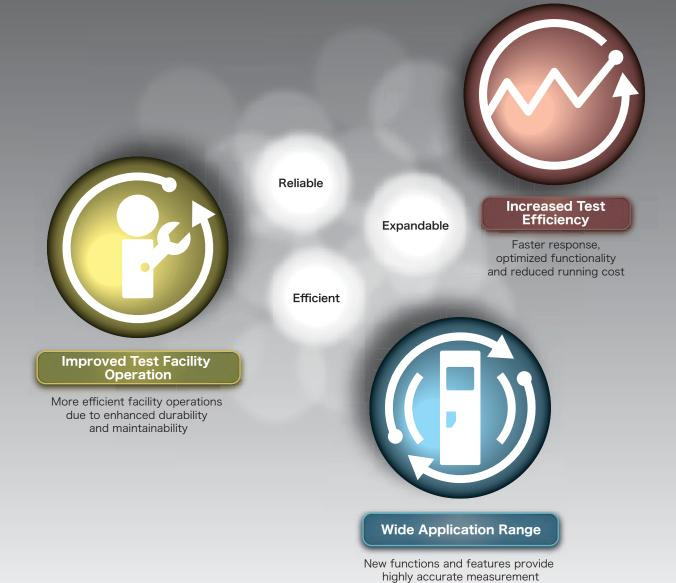
Reliable • Efficient • Expandable

MEXA-ONE offers an intuitive user interface with a highly efficient hardware and software design.

This results in increased testing efficiency and economical facility operation,

while enhancing reliability and accuracy. These advancements are possible because the MEXA-ONE software employs new HORIBA ONE PLATFORM. This platform integrates the test devices in an emission cell

into a single user interface, increasing efficiency and optimizing user control over the entire testing process.



KEY FEATURES

SOFTWARE

HARDWARE

A New Generation of Instrument Integration

HORIBA ONE PLATFORM

The newly developed software is an integrated operating platform for MEXA-ONE and other devices. Each emission measurement device can be integrated into a single controller, also supporting connections to non-HORIBA products.

- Integration of test cell devices
- Common interface
- Future expandability





Improved Data Quality and Uptime with Low Maintenance Design

Maximum System Availability

Sample handling is enhanced through improved filtration, water removal efficiency and component selection for improved availability and data quality. System maintenance can be easily performed via front access. This leads to a reduction of the overall required footprint for the system, providing flexibility of the laboratory layout.

- Durable and robust
- Reduced analyzer signal noise
- Sampling enhancements
- Application specific filtration
- Advanced GDC-ONE feature
- Remote, heated EGR measurements
- Advanced backflushable, dual auto switch filters



MOTOR EXHAUST GAS ANALYZER MEXH-ONE

HORIBA Technology

Continuous and Stable Measurement

New Measurement Technologies

HORIBA ONE PLATFORM

Functionality in the Lab

New Sampling Technology and MEXA-ONE Configuration

Selectable Systems for All Measurement Applications





MEXA-ONE incorporates HORIBA's leading-edge technology to enhance reliability and performance beyond today's expectations. Improved durability and maintenance assure efficient test facility operation, reducing overall test duration and accelerating engine and vehicle development.

Faster Response and Shorter Test Times

Fully automated, customer-defined, pre-test routines ensure system readiness for testing. Overall test duration is minimized by reducing analyzer response and wait times between measurements.

50% reduction in analyzer response times (t99) **

30% reduction in analyzer calibration waiting times *

Optimization of analyzer purging times

* By comparison with HORIBA's conventional products

Lower Cost of Ownership

Savings are realized through reduced operational costs, with a focus on reduction of consumables and facility requirements.

10% reduction in power consumption *


Filter element replacement is eliminated due to the use of the automatic purge function for the back flushing filter

30% reduction in analyzer calibration gas consumption *


% By comparison with HORIBA's conventional products

Reduction in Consumables Example

For a 12 hours per day operation and total of 200 days per year, the following savings in running cost can be achieved. (This example is based on 10 systems)



Electricity: Reduced by 10%



Filter: Reduction of 6000 pieces



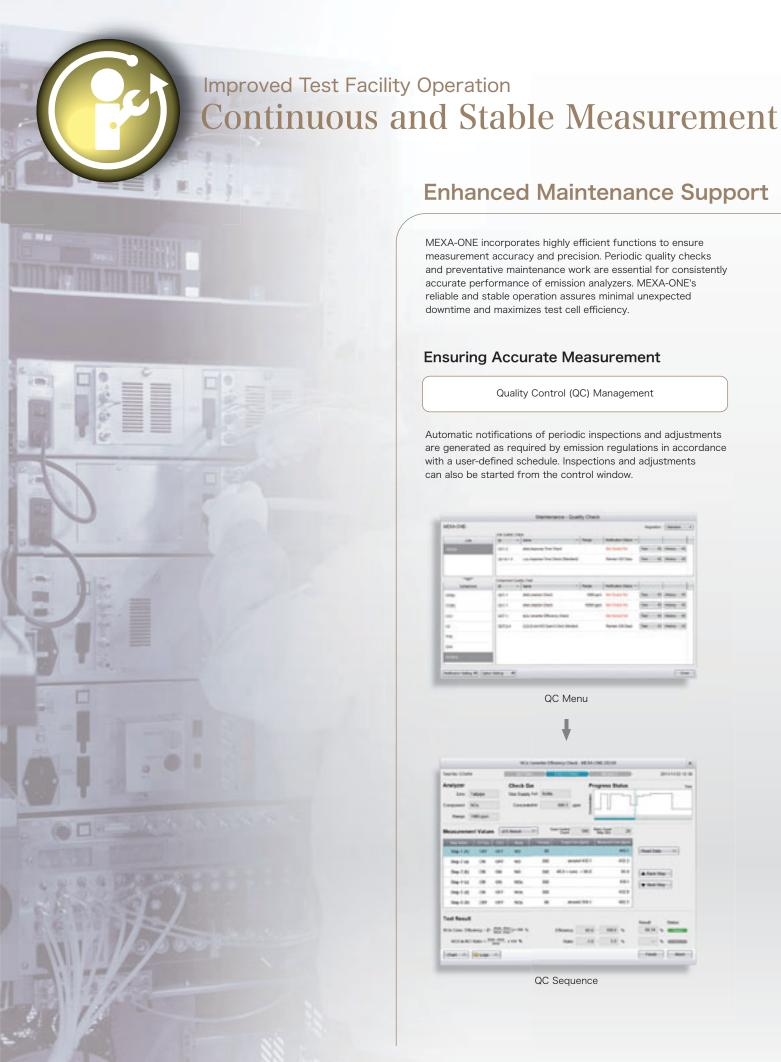
 $CO \cdot CO_2 \cdot O_2 \cdot NO \cdot CH_4 \cdot C_3 H_8$ Calibration gas: Reduction of 12 bottles in total



CO₂ gas for leak check: Reduction of 8 bottles

Based on the condition of; ·Calibration / zero and span check conducted every 2 hours

- ·Leak check conducted every 8 hours
- ·Filter element replaced every 4 hours



Enhanced Maintenance Support

MEXA-ONE incorporates highly efficient functions to ensure measurement accuracy and precision. Periodic quality checks and preventative maintenance work are essential for consistently accurate performance of emission analyzers. MEXA-ONE's reliable and stable operation assures minimal unexpected downtime and maximizes test cell efficiency.

Ensuring Accurate Measurement

Quality Control (QC) Management

Automatic notifications of periodic inspections and adjustments are generated as required by emission regulations in accordance with a user-defined schedule. Inspections and adjustments can also be started from the control window.



QC Menu





QC Sequence

Preventative Maintenance Feature

Self-diagnostic Function (Hour Meter Notification)

This automatic function provides advanced notification for the replacement of consumable parts. This process enables proactive maintenance to be performed.



Hour Meter Notification

MEXA-ONE automatically monitors analyzer sensitivity and displays the request for readjustment before exceeding the permissible range.



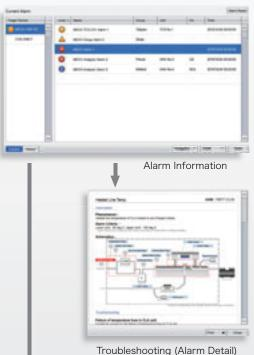
Sensor Sensitivity Monitor



Flow Rate Monitor

Effective Troubleshooting

When an alarm occurs, the MEXA-ONE not only displays details of the alarm but also generates a display with troubleshooting instructions. Quick alarm resolution enables effective testing.



Troubleshooting (Alarm Detail)

I/O Monitor

The ON/OFF status of the solenoid valves and pumps are monitored in real-time and displayed in a flow diagram.



I/O Monitor

High Performance and Durability

MEXA-ONE exceeds the durability seen in about 4,500 MEXA-7000 units in operation around the world. For example, the entire sample handling system has undergone a major upgrade to optimize sample flow and to reduce pump load.



Wide Application Range

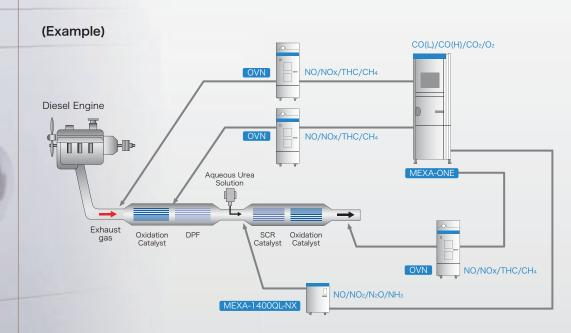
New Measurement Technologies

Evaluation of NOx After-Treatment Catalyst Systems

Measurement of nitrogen compounds (NO, NO², N²O, NH³) is essential for evaluation of NOx after-treatment systems. MEXA-ONE can be easily configured to provide optimum measurement capability based on the testing objective.

Simultaneous Multi-point Sampling

Catalyst evaluation requires simultaneous real-time analysis of exhaust components at various sampling points. Users can measure from multiple points with a single MEXA-ONE, thus eliminating multiple tests and improving development testing efficiency.



NO/NOx Measurement

Heated Analyzer Unit (OVN)

Dual-CLD method detects NOx and NO in the same time. MEXA-ONE can calculate NO_2 concentration through subtraction of the continuous concentration of NO from NOx. This calculation is performed simultaneously with the NOx and NO concentration measurements.

For optimum performance, the OVN may be located close to the engine or vehicle sample point.

Alternatively, HORIBA provides a heated NO/NOx analyzer module integrated in the MEXA-ONE cabinet for customers who prefer this approach.

NO/NO₂/N₂O/NH₃ Measurement

Laser Spectroscopic Motor Exhaust Gas Analyzer MEXA-1400QL-NX

Using mid-infrared quantum cascade laser (QCL-IR) technology, the MEXA-1400QL-NX offers simultaneous measurement of 4 critical nitrogen compounds. Interference from other compounds is eliminated with the high resolution lasers.



Close-Coupled Transient EGR Measurement

To deliver faster response and more accurate EGR measurement, MEXA-ONE incorporates new EGR sample handling and analysis in a compact cabinet.

- \cdot By combining the sampling system with the analyzers for CO₂ measurement from intake air and exhaust gas, MEXA-ONE reduces response time differences between both lines and eliminates transient response errors.
- For improved accuracy, HORIBA's patented, heated CO₂ analyzer (NDIR) for "wet" EGR measurement eliminates the need for water correction and water removal.
- For faster response, the compact cabinet can be located close to the engine.

EGR Unit R-EGR-02H CO/CO2 THC/NOX measurement in intake air DPF SCR Catalyst MEXA-ONE Control room

Multi-point EGR Measurement · Multi-point measurement can now be performed on complete EGR systems using MEXA-ONE's modular design. EGR Unit R-FGR-02H CO/CO₂ THC/NO₂ 0 0 Low pressure EGF High pressure EGR DPF SCR Catalyst 0 0 MEXA-ONE Control room Engine EGR Unit R-FGR-02H

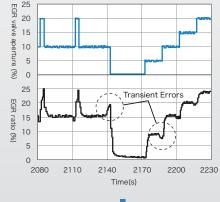
EGR Unit

(R-EGR-02H)

• The remote EGR unit consists of the sampling system and two CO₂ analyzers

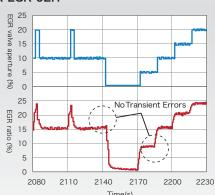


Conventional System





R-EGR-02H





The MEXA-ONE range of instruments is controlled by the Device Management Controller (DMC) that is built on HORIBA ONE PLATFORM.

Usability

Design Engineers created HORIBA ONE PLATFORM's Graphical User Interface (GUI) after thorough analysis of the emission testing process. HORIBA ONE PLATFORM benefits from an expanded variety of support features such as automated daily operation, status display of connected devices and help message functions. The flexible GUI makes HORIBA ONE PLATFORM intuitive for both new and experienced users.

GUI design enables users to visualize device operation

Simple touch operation

Help function displays detailed operation guidance

An on-demand remote maintenance function is included

Multiple Measurement



Global Flexibility

HORIBA ONE PLATFORM is a unified global platform for common operation of systems delivered anywhere in the world.

The flexible platform allows the sharing and management of data, statistical data analysis and report preparation in conjunction with customer systems around the world

Provides standard data analysis and calculations for emission measurement as well as specific, independent support for the regulatory demands of each country

Offers engineering solutions for global and regional research and development programs

Provides native language support (English, German, French, Japanese, Chinese and others)

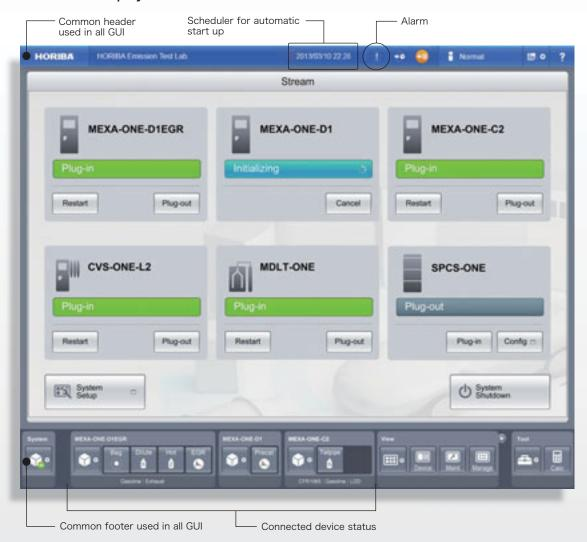




MEXA-ONE

16

Start Process Display



Scalability

The flexible HORIBA ONE PLATFORM integrates a wide range of measurement equipment including HORIBA legacy products, new and future ONE series equipment, and non-HORIBA products. The integration capabilities of HORIBA ONE PLATFORM allow the user to operate separate devices as a single system.

The platform is capable of interfacing to equipment regardless of manufacturer *1

Integrates existing HORIBA measurement equipment *2

Continually maintained and updated in response to industry needs and technology advancements *3

*1 Environmental setting is required in advance *22 Please contact HORIBA regarding the connecting conditions and other details *3 Updates are available at additional cost



MEXA-ONE incorporates a front access design that simplifies routine maintenance, adjustments, and cable/tubing connections. Floor space previously required for access to the side and rear of the enclosure is no longer needed, increasing user convenience and laboratory layout efficiency.

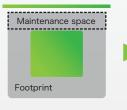
Advantages of Front Access Design

Approximately 30% less floor space required

Increased operation availability through shorter maintenance time



Conventional System





MEXA-ONE

Eliminates the need for rear access



DMC

ANA

ANA

ANA

Multi Gas Controller (MGC)

The MGC supplies and controls the operational and calibration gases to the analyzer modules. It is also used for the connection of the GDC modules for analyzer linearization and NOx Converter efficiency checking.

Sample Handling System (SHS) -

Including cold-type, heated-type and cold/heated combined type – choosing the optimum type can cover wide range of applications.

SGS

Span Gas Selector (SGS)

A user defined optional module allowing the connection of multiple calibration gases to a single analyzer (max. 5 gases), in accordance to the certification test requirements in North America.

Gas Divider Controller (GDC-ONE)

A gas divider is an important calibration tool for maintaining the analyzer's high accuracy. The updated GDC-ONE uses a new model of the HORIBA developed and produced digital mass flow controller. It enables more accurate gas flow and multiple dividing points setting. Furthermore, by improving stability of the switching of the division ratio a shorter time for analyzer calibration can be realized.

Flow rate accuracy : $\pm 0.5\%$ Dividing point : 1/1000

 $Controlled\ gases: 11\ gases\ (NO\cdot NO_2\cdot N_2O\cdot NH_3\cdot H_2\cdot CO\cdot CO_2\cdot O_2\cdot CH_4\cdot C_3H_8\cdot n-C_6H_{14})$

MGC

Module Concept

Main Modules

Device Control Unit (DCU)

A control and communication module to interface the DMC to each module.



Device Management Controller (DMC)

Installed with the new HORIBA ONE PLATFORM, it features a user-friendly GUI that provides system function control and emissions measurement. User defined hardware options include desktop or rack-mounted solutions.

Analyzer Module (ANA)

Flexible analyzer line-up for a range of measurement applications based upon components and analyzer type.


·Cold Analyzer

Installed in an analyzer rack located inside the main system cabinet.

·Heated Analyzer

Rack-mounted analyzer or HORIBA unique remote oven rack analyzers.







Separate Cabinets

HORIBA's Unique Design

OVN Type Heated Analyzer

A separate OVN type unit (heated chamber) has the advantage of minimizing the contamination effect of hydrocarbons (HC) contained in the sample gas.

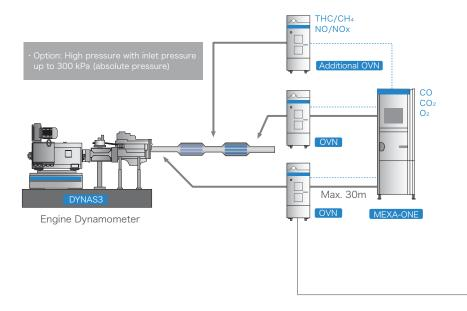
Close-coupled EGR Unit

A remote unit combining CO_2 analyzers and sampling system — suitable for transient EGR measurement.

New Sampling Technology and MEXA-ONE Configuration

One Rack + Heated Analyzer (OVN)

Up to four OVN Type Heated Analyzers units mounted in separate units can be added to the MEXA-ONE system. For example, the three-point real-time measurement of THC/CH4/NO/NO2 needed for after-treatment catalyst evaluation is achievable by adding an OVN to a two-line MEXA-ONE system. This is recommended for the evaluation test of individual catalysts where several catalysts are combined in an after-treatment system.



Up to four OVN heated analyzers units

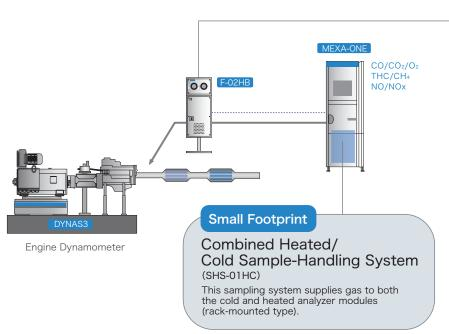
OVN Type Heated Analyzer

- Equipped with analyzers and sampling unit which may be located close to the engine
- Measurement of THC and CH₄ without influence of hydrocarbon contamination
- Heated simultaneous measurement of THC, CH₄, NO, NOx and NO₂ is possible



One Rack

The combined heated/cold sampling system (SHS-01HC) is placed inside the main cabinet to reduce floor space requirements. With the combination of the heated filter and back flush purge, the measurement does not have to be interrupted for filter maintenance. This is an optional system for continuous operation such as durability testing.



...

Heated Filter with back flush purge (F-02HB)

(1 -021 10)

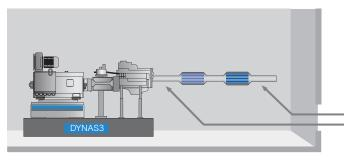
- Automatic recycling function by running purge
- Purge gas is not returned to the exhaust system, eliminating the possibility of after treatment system influence
- Combination with OVN type heated analyzer is also available



One Rack + Heated Sample-Handling System

The heated sampling system can sample exhaust gas from a maximum of seven points. Exhaust gas in a single cylinder unit of a multi-cylinder engine or exhaust gas from multiple cells can be analyzed with a single MEXA-ONE system.

Test Cell No.1



Supports high pressure requirements

Heated Sample-Handling System (SHS-01H)

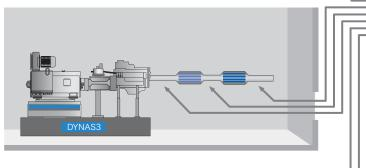
- · Used with rack-mounted heated analyzer modules
- · Removes contamination in sampling exhaust gas near sampling point
- · Supports the high pressure sampling requirements of catalyst evaluation
- · Built-in back flushing filter



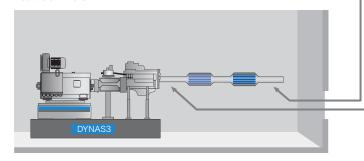
CO/CO₂ O₂/THC

Option: High pressure with inlet pressure up to 300 kPa (absolute pressure) with built-in back flushing filter

Test Cell No.2



Test Cell No.3



Applicable for alternative fuels with samples containing large concentrations of water

00

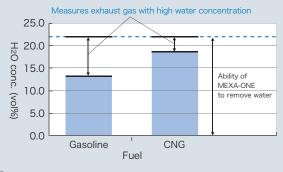
SHS-01H

Cold Sample-Handling System (SHS-01/02)

MEXA-ONE

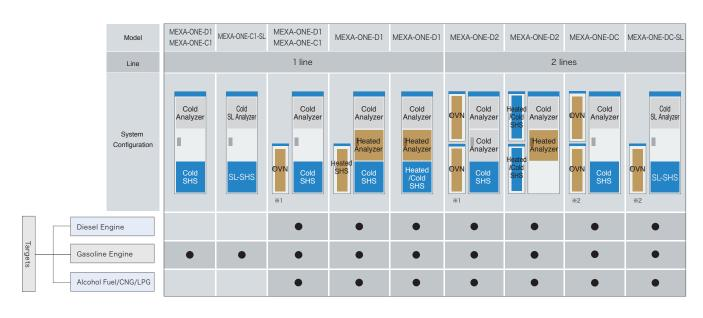
- · Equipped with a high-performance cooler
- · Gas sampling and pretreatment (removing impurities and water)
- Measures the exhaust from CNG and other fuels, which tend to have high water concentration in the exhaust gas

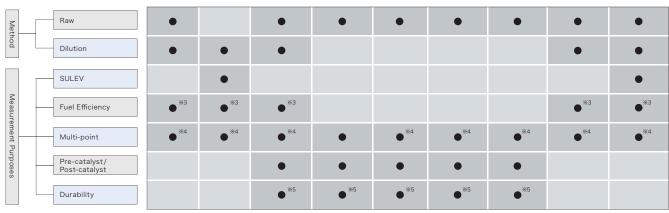
Water concentration in emission of each fuel



MEXA-ONE System Line-up

MEXA-ONE is a flexible system allowing configuration for a wide range of applications.





- %1 Oven is equipped with heated analyzers and Heated Sample-Handling System
- %2 The necessity of oven depends on specifications
- 3 Analyzer for CO₂ low measurement (AIA-22) is available
- %4 Optional unit (HSPS-0X) is required
- %5 Heated Filter with back flush purge is recommended...refer to p.19



- ·Remote EGR (R-EGR-01)
- ·Remote EGR (R-EGR-02H)
- ·Remote Tracer (R-TR-01)
- ·Heated Filter with back flush purge (dual type) (F-02HB)
- ·Heated Filter (F-01H)
- ·Heated Sample Point Selector (HSPS-0X)

- ·Span Gas Selector (SGS)
- ·Remote Multi Gas Controller (MGC-0XM)
- $\cdot \text{Gas}$ Divider and Converter Checker Unit (high accurate type) (GDC-ONE)
- ·Gas Divider and Converter Checker Unit (GDC-703)
- ·Leak Checker (LCK-01)
- ·Heated Bubbler (HCU-700)

Analyzer Specifications

NDIR: Non Dispersive Infrared Detector
FID: Flame Ionization Detector
GC-FID: Flame Ionization Detector with Gas Chromatography NMC-FID: Flame Ionization Detector with Non Methane Cutter

CLD: Chemiluminescence Detector (Type : Wet, Dry, Wet/Dry Switchable)
MPD : Magnetopneumatic Detector

%2 Other ranges on request

Standard	Measurement component	Model	Analyzer unit	Principle *1	Range **2
	СО	AIA-11	Half 19 Inch	NDIR	0-50 to 0-5000 ppm
	СО	AIA-31	Half 19 Inch	NDIR	0-0.5 to 0-12 vol%
	СО	AIA-41	Half 19 Inch	NDIR	0-3 to 0-20 vol%
	CO ₂	AIA-22	Half 19 Inch	NDIR	0-0.1 to 0-6 vol%
	CO ₂	AIA-32	Half 19 Inch	NDIR	0-0.5 to 0-20 vol%
	CO ₂	AIA-42	Half 19 Inch	NDIR	0-3 to 0-20 vol%
	HC	AIA-14	Half 19 Inch	NDIR	0-100 to 0-5000 ppm
	HC	AIA-34	Half 19 Inch	NDIR	0-5000 to 0-10000 ppm
	N ₂ O	AIA-15	Half 19 Inch	NDIR	0-100 to 0-5000 ppm
	O ₂	MPA-01	Half 19 Inch	MPD	0-1 to 0-25 vol%
	THC	FIA-01	Half 19 Inch	FID	0-10 to 0-30000 ppmC
	NO/NOx	CLA-01	Half 19 Inch	CLD	0-10 to 0-10000 ppm
	CH ₄	GFA-01	Half 19 Inch	GC-FID	0-10 to 0-3000 ppm
	THC	FIA-01H	19 Inch	Heated-FID	0-10 to 0-60000 ppmC
	THC,CH₄,NMHC	FIA-02H-ND	19 Inch	Heated-FID NMC-FID	THC 0-50 to 0-60000 ppmC CH ₄ 0-50 to 0-25000 ppm NMHC is measured by dual detector
	NO/NOx	CLA-01HV	19 Inch	Heated-CLD	0-10 to 0-10000 ppm
	NO, NO _x , NO ₂	CLA-02HV	19 Inch	Dual heated-CLD	NO 0-10 to 0-10000 ppm NOx 0-10 to 0-10000 ppm NO ₂ is measured by dual detector
	THC	FIA-010	OVN	Heated-FID	0-10 to 0-60000 ppmC
	THC,CH4,NMHC	FIA-020-NC	OVN	Heated-FID NMC-FID	THC 0-10 to 0-5000 ppmC CH ₄ 0-10 to 0-5000 ppm NMHC is measured by dual detector
	THC,CH ₄ ,NMHC	FIA-020-ND	OVN	Heated-FID NMC-FID	THC 0-50 to 0-60000 ppmC CH ₄ 0-50 to 0-25000 ppm NMHC is measured by dual detector
	NO/NO _X	CLA-010V-2	OVN	Heated-CLD	0-10 to 0-10000 ppm
	NO, NO _x , NO ₂	CLA-020V-3	OVN	Dual heated-CLD	NO 0-10 to 0-10000 ppm NOx 0-10 to 0-10000 ppm NO ₂ is measured by dual detector
Low Emission Measurement	СО	AIA-11SL	19 Inch	NDIR	0-10 to 0-1000 ppm
	THC	FIA-01SL	Half 19 Inch	FID	0-1 to 0-500 ppmC
	NO/NO _x	CLA-01SL	Half 19 Inch	CLD	0-1 to 0-500 ppm
	CH ₄	GFA-01SL	Half 19 Inch	GC-FID	0-1 to 0-500 ppm
Remote Type	CO ₂	R-EGR-01	Remote	NDIR (Dry)	0-10 to 0-20 vol%
	CO ₂	R-TR-01	Remote	NDIR (Dry)	0-10 to 0-20 vol%
	CO ₂	R-EGR-02H	Remote	Dual NDIR (Wet)	0-10 to 0-20 vol%

System Specifications

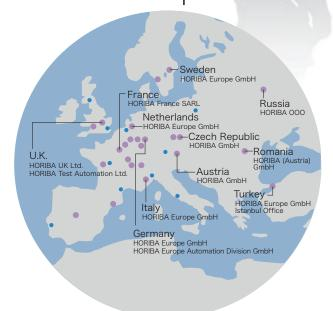
- ·Dimensions
- -Standard 19 inch Rack \cdots 655(W) × 855(D) × 1970(H) mm
- -Oven Type Heated Analyzer \cdots 430(W) × 550(D) × 1100(H) mm
- -R-EGR/R-TR···380(W) × 400(D) × 560(H) mm
- $\cdot \text{Mass} \cdots \text{Depends on the system. (e.g. MEXA-ONE-D1(OVN-type)} = \text{Approx. 350 kg})$
- ·Ambient temperature \cdots 5 deg.C to 40 deg.C
- $\cdot \text{Ambient humidity} \cdots 80\%$ or less as relative humidity
- ·Atmospheric pressure···80 kPa to 102 kPa (abs)

(Altitude : below 2000 m above sea-level)

Global Network

- Automotive Test Systems Facilities
- HORIBA Group Companies

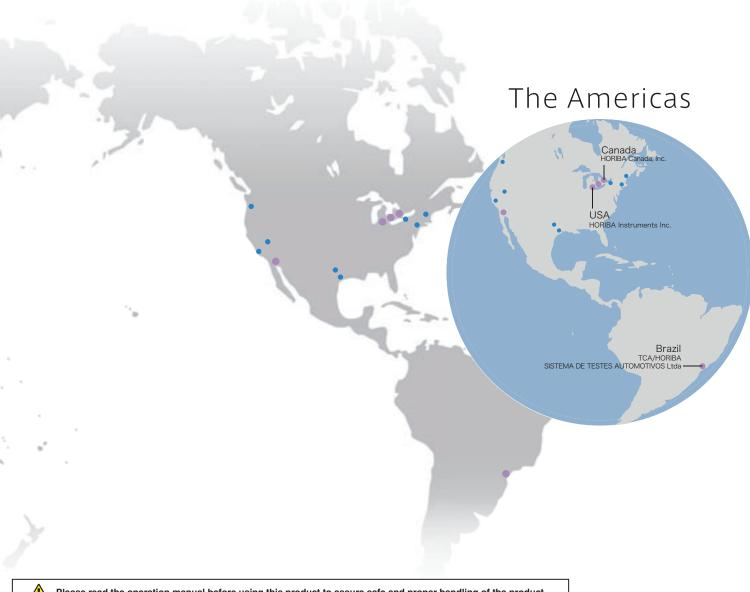




Wherever you need us World-Wide Sales & Service Network

We are always available to provide assistance with specifications and applications. We can also assist in laboratory operation by providing technical information, additional training courses, servicing and maintenance support. Contractual preventative maintenance programs are available upon request.

Contact your nearest HORIBA office or authorized representative for details.





Please read the operation manual before using this product to assure safe and proper handling of the product.

- The contents of this catalog are subject to change without prior notice, and without any subsequent liability to this company.
- ●The color of the actual products may differ from the color pictured in this catalog due to printing limitations. It is strictly forbidden to copy the content of this catalog in part or in full.
- All brand names, product names and service names in this catalog are trademarks or registered trademarks of their respective companies.

http://www.horiba.com e-mail: info@horiba.co.jp

●HORIBA, Ltd. Head Office 2 Miyanohigashi, Kisshoin Minami-ku, Kyoto Japan Phone: 81 (75) 313-8121 Fax: 81 (75) 321-5725

● HORIBA Korea Ltd. 10, Dogok-Ro, 6-Gil, Gangnam-Gu, Seoul, 135-860, Korea Phone: 82 (2) 753-7911 Fax: 82 (2) 756-4972

HORIBA (China) Trading Co., Ltd.
Shanghai Office
Unit D, 1F, Building A, Synnex
International Park, 1068
West Tianshan Road,
Shanghai, 200335 China
Phone: 86 (21) 6289-6060
Fax: 86 (21) 6289-5553
Fax: 86 (10) 8567-9966
Fax: 86 (10) 8567-9966

●HORIBA Instruments Inc Irvine Office 9755 Research Drive, Irvine, CA 92618, U.S.A. Phone: 1 (949) 250-4811 Fax: 1 (949) 250-0924

Fax: 86 (10) 8567-9066

prporated
Ann Arbor Facility
5900 Hines Drive
Ann Arbor, MI 48108
U.S.A.

Phone: 1 (734) 213-6555 Fax: 1 (734) 213-6525

Troy Facility 2890 John R. Road Troy, MI 48083 U.S.A.

● HORIBA Instruments (Singapore) Pte Ltd. 10, Ubi Crescent #05-12 Lobby B Ubi Techpark Singapore 408564 Phone: 65 (6) 745-8300 Fax: 65 (6) 745-8155

Phone: 1 (248) 689-9000 Fax: 1 (248) 689-8578

●PT HORIBA Indonesia Ji.Jalur Sutera Blok 20a, No.16-17, Kel.Kunciran, Kecamatan Pinang Tangerang - 15144 Phone: 62 (21) 3044-8525 Fax:62 (21) 3044-8521

●HORIBA Canada, Inc. Unit 102, 5555 North Service Road, Burlington, Ontario L7L 5H7, Canada Phone: 1 (905) 355-0234 Fax: 1 (905) 331-2362

Phore 91 (11) 4646-5020

HORIBA India Private Limited Pune Office

246, Okhla Industrial Estate, Phase 3 New Delhi - 110020, India Phone: 91 (11) 4646-5000 Fax: 91 (11) 4646-5020 Fax: 91 (20) 4076-6010

●TCA/HORIBA Sistema de Testes Automotivos Ltda. Rua Goiás 191 Villa Oriental, Diadema, Sáo Paulo, Brasil CEP 09941-690 Phone: 55 (11) 4224-0200 Fax: 55 (11) 4227-3133 ●HORIBA Europe Automation Division GmbH

Zabergaeu-Str, 3, D-73765 Neuhausen, Germany Phone: (49)7158-933-300 Fax: (49)7158-933-399

Olomouc Factory Zeleznicni 512/7, 772 00 Olomouc, Czech Republic Phone: (420) 588-118-365 Fax: (420) 585-310-725

● HORIBA Europe GmbH Head Office Hans-Mess-Str.6 D-61440 Oberursel, Germany Phone: 49 (6172) 1396-0 Fax: 49 (6172) 1373-85

●HORIBA France Sarl 12. Av des Tropiques Hightec Sud, F-91955 Les Ulis, France Phone: 33 (1) 69-29-96-23 Fax: 33 (1) 69-29-95-77

Darmstadt Office Landwehrstrasse 55 D-64293 Darmstadt

Germany Phone: 49 (6151) 5000-0 Fax: 49 (6151) 5000-3865

HORIBA UK Limited Northampton Office Kyoto Close Moulton Park, Northampton NN3 6FL, UK Phone: 44 (1604) 542-500 Fax: 44 (1604) 542-699

HORIBA Sweden Sydhamnsvagen 55-57, SE-15138, Sodertalje,

Sweden Phone: 46 (8) 550-80701 Fax: 46 (8) 550-80567

Evesham House, Whittington Hall, Whittington Road Worcester, WR5 2ZX, UK Phone: 44 (1905) 359359 Fax: 44 (1905) 359332

A-3430 Tulln, A-3430 Tullit, Austria Phone: 43 (2272) 65225 Fax: 43 (2272) 65230

● HORIBA Test Automation ● HORIBA (Austria) GmbH Limited Head Office
Evesham House, Kaplanstrasse 5

HORIBA Benelux Science Park Eindhoven 5080 (Industrial park "Ekkersrijt") 5692 EA, Son, Netherlands Phone: 31 (40) 2900-240 Fax: 31 (40) 2900-624

Torino Office

Strada Torino 43/45, 10043 Orbassano,

Torino, Italy Phone: 39 (11) 904-0601 Fax: 39 (11) 904-0448

Tulin Sucursala Pitesti B-dul REPUBLICII, Nr. 38, Bloc 2 IRTA, Scara A, Etaj 3, Ap. 11, PITESTI, 110011, Judetul Arges ROMANIA Phone: 40 (348) 807117 Fax: 40 (348) 807118

●HORIBA OOO

Istanbul Office

Head Office
Altufievskoe shosse, 13, building 5, 127106, Moscow, Russia
Phone: 7 (495) 221-87-71
Fax: 7 (495) 221-87-68

Istanbul Office Küçükbakkalköy Mah. Kayışdağı Cad., Flora Residence No:3/2504, 34750 Ataşehir/Istanbul Phone: 90 (216) 572-1166 Fax: 90 (216) 572-1167

Printed in Japan TS-F(SK)23 Bulletin:HRE-2268D

www.mexa-one.com HORIBA Explore the future Automotive Test Systems | Process & Environmental | Medical | Semiconductor | Scientific