Sensors for Conductivity Measurement

Chem

Energy

Water

DIGITAL





SE 670 Toroidal Conductivity Sensor

Competitively priced digital sensor for measuring low to very high conductivity values, insensitive to contamination and corrosion

Universal conductivity sensor with large measuring range for moderate chemical stress. With integrated, extremely fast temperature detector.

Applications

Fresh water and wastewater treatment, electroplating, photographic processes, air conditions, cooling tower monitoring, in-company wastewater treatment plants, monitoring of salts, alkaline solutions, and conductivity, tanneries, caustic treatment, washers, automotive engineering, rinsing processes

Facts

- Digital data transfer
- Cable length up to 100 m
- Competitively priced
- Compact design
- No process-wetted electrodes
- Large measuring range
- Quick-reacting temperature detector
- Insensitive to deposits and contaminations

Specifications

Cell factor*: Approx. 6.4/cm
Measuring range: 0.02 to 2000 mS/cm

Accuracy: ≤ 1 %

Material: PP (polypropylene)

Temperature detector: Pt 1000

Temperature response time: Quick, using extrapolation with neuronal process

Temperature: $0 \dots 60 \, ^{\circ}\text{C}$ (momentarily $100 \, ^{\circ}\text{C}$)

Pressure: Max. 10 bar at 20 °C, max. 6 bar at 60 °C

Process adaptations: Coupling nut, G 1 1/2"

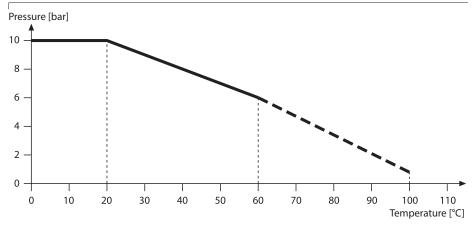
Dairy pipe screw joint, DN 50

Replacement sensor for installation in

ARF 210/215 or ARD 220

Sensor cap: M12

Pressure/Temperature Diagram



^{*)} Observe instructions for use (field conditions)



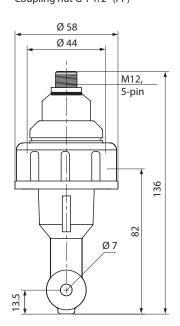
Product Range			Order No.
SE 670 conductivity sensor	Coupling nut G 1 1/2"		SE 670/U1
	Dairy-pipe screw joint DN 50		SE 670/C1
	Replacement sensor for installation in ARI	210/215 or ARD 220	SE 670/G1
Accessories			Order No.
Digital cable with M12 socket		5 m	CA/M12-005NA
		10 m	CA/M12-010NA
		20 m*)	CA/M12-020NA
Conductivity standard	KCI 0.1 mol/l 12.88 mS/cm ± 1.5 %	250 ml	ZU 0348
Calibration Certificate			ZU 0320
MemoSuite			Order No.
Management software for	Basic version (calibration)		SW-MS1400-B

Advanced version (calibration, diagnostics, documentation)

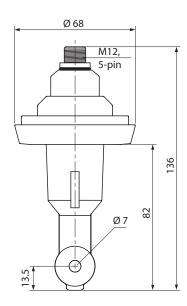
Dimension Drawings

Memosens sensors

SE 670/U1 Coupling nut G 1 1/2" (PP)



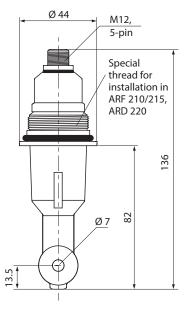
SE 670/C1 Dairy pipe screw joint, DN 50



SE 670/G1

Replacement sensor for installation in ARF 210/215 or ARD 220

SW-MS1400-A



^{*)} Greater lengths on request (max. 100 m)